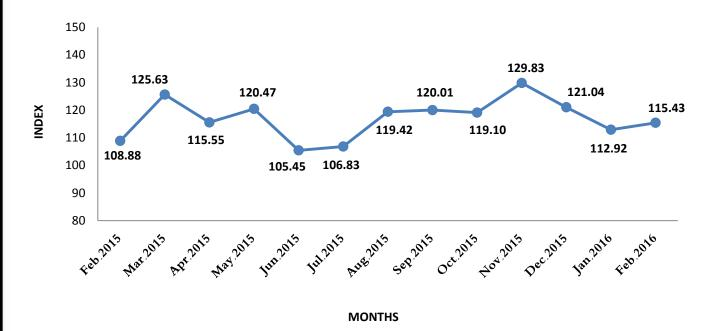


# 2.2% increase in the production index of Manufacturing and extractive Industries during February 2016 compared to January 2016

Central Agency for public mobilization and statistics (CAPMAS) issued on / / 2016 metadata of the production index of manufacturing and extractive industries for February 2016 according to the base year 2006/2007.

Most important indicators are as follows:

### The monthly index of manufacturing and extractive industries from Feb.2015 -Feb.2016

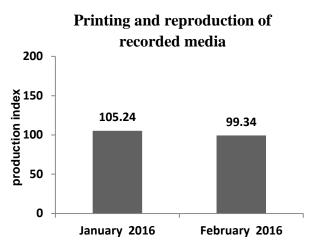


The production index of manufacturing and extractive industries (without crude oil and petroleum products) reached **115.43** in *February* **2016** (primary), an increase of 2.2% compared to *January* **2016**, as it reached **112.92** (final).

### A decrease at the level of the following economic activities:

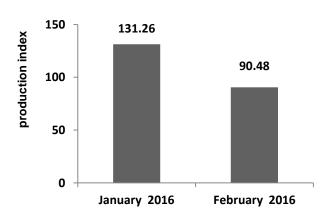


 Total index for Printing and reproduction of recorded media reached 99.34 during February 2016, compared to 105.24 in January 2016, a decrease of 5.6% due to reduced demand in the market and increased raw materials prices and the end of the preparation of textbooks season.



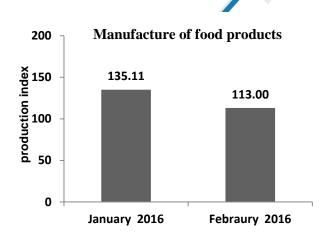
Total index for other manufacturing industries (office tools) reached 90.48 during February 2016 compared to 131.26 in January 2016, a decrease of 31.1 % due to a decrease in export rates and Near the end of the school year.

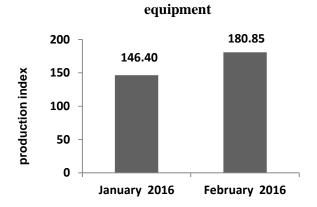
## Other Manufacturing Industries ( office tools )



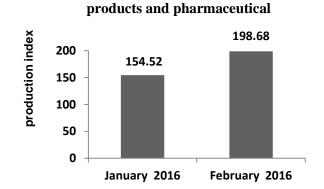
#### An increase at the level of the following economic activities:

- Total index for Manufacture of food products reached 135.11 during February 2016, compared to 113.00 in January 2016, an increase of 19.6% due to An increase in sugar production companies (seasonal) and the availability of production ore in Oil Industries.
- Total index of manufacture of machinery and equipment reached 180.85 during February 2016, compared to 146.40 in January 2016, an increase of 23.5 % due to Increasing the new production line and increase market demand.
- Total index of Manufacture of basic pharmaceutical products and pharmaceutical preparations reached 198.68 during February 2016, compared to 154.52 in January 2016, 28.6% increase of due an to Contracting with the government to produce certain types of drugs.





Manufacture of machinery and



Manufacture of basic pharmaceutical