

## **PRESS RELEASE**



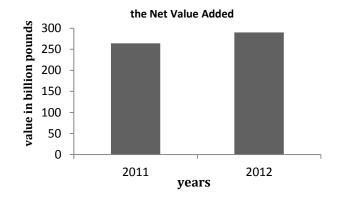
## **Central Agency for Public Mobilization and Statistics**

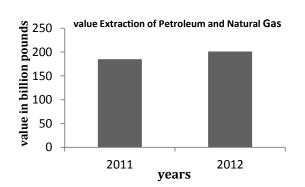
## ۹٫۸% increase in the Net Value Added industrial production annual installations in the private sector for ۲۰۱۲

Central Agency for Public Mobilization and Statistics issued on ......,  $\dots/\dots/\Upsilon \cdot \Upsilon \xi$ , Annual Bulletin of Statistics annual industrial production facilities to the private sector for  $\Upsilon \cdot \Upsilon \Upsilon$ .

## The most important indicators are:

- The net value added ۲۹۰,۱ billion pounds in ۲۰۱۲ compared to ۲٦٤,۱ billion pounds in ۲۰۱۱ an increase of ۹,۸% Because of the increased quantity and crude value of oil extraction activity and natural gas.
- The net value added for value petroleum extraction activity and natural gas <sup>ү</sup>,<sup>۱</sup>,<sup>۳</sup> billion pounds in <sup>ү</sup>,<sup>۱</sup><sup>ү</sup> compared to <sup>۱</sup>,<sup>0</sup>,<sup>γ</sup> billion pounds for <sup>ү</sup>,<sup>1</sup>) an increase <sup>λ</sup>,<sup>5</sup> %.



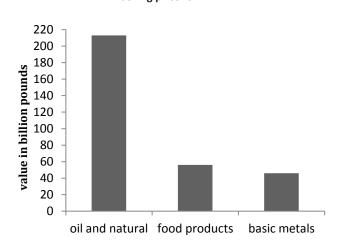


The value of production at the market price at
٤٣.٣ billion pounds in ٢٠١٢ compared to
٤٩٩.٠ billion pounds in ٢٠١٦, an increase of
٨.٩%.



Activities that contributed to the industrial production annual selling price for Y • 1 Y

 Activity of crude oil and natural gas contributed to the production total selling price<sup>ү</sup> \<sup>r</sup>,<sup>£</sup> billion pounds, and the activity of food products increased by °<sup>¬</sup>,<sup>V</sup>billion pounds, as well as the activity of basic metals (which include rebar) by <sup>£¬</sup>,<sup>Y</sup> billion pounds for <sup>Y</sup>, <sup>1</sup>Y



Economic activities