

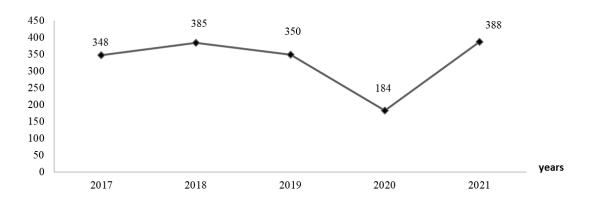
Press Release Central Agency for Public Mobilization And Statistics

Number of Egyptians Obtained Approval for Emigration & Egyptians Acquired Emigration Status increase from 184 emigrant 2020 to 388 emigrant 2021

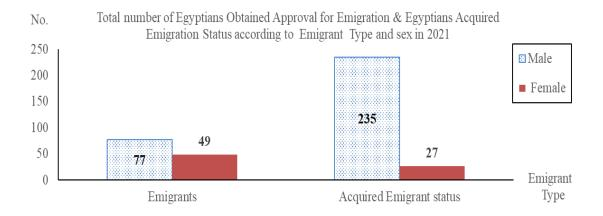
Central agency for Public Mobilization and Statistics issued today: / 2022 "Annual Bulletin of Egyptians Obtained Approval for Emigration & Egyptians Acquired another Nationality 2021". The most important statistical indicators are as follows:

- Total number of Egyptians Obtained Approval for Emigration & Egyptians Acquired Emigration Status reached 388 emigrant in 2021 (126 emigrant and 262 Acquired Emigration Status), compared to 184 emigrant in 2020, with an increase of 110.9%, due to decrease of the Covid 19 pandemic (Corona).

Devlopment of Egyptians Recieved a Pemission to Emigrate Abroad and those who aquired Emigrant features (2017-2021)



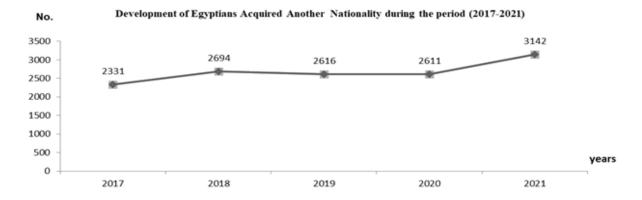
- Total Number of Egyptians Obtained Approval for Emigration & Egyptians Acquired Emigration Status reached 388 (292 originally emigrant by75.3%, and 96 companied emigrant by 24.7%) in 2021.
- Number of Egyptians Obtained Approval for Emigration & Egyptians Acquired Emigration Status of male reached 312 male emigrant by 80.4% (77 Egyptians Obtained Approval for Emigration by 19.8% & 235 Egyptians Acquired Emigration Status by 60.6%) and 76 female emigrant by 19.6% of the total number of emigrant (49 Female Obtained Approval for Emigration by 12.6% & 27 Female Acquired Emigration Status by 7%).



USA rated the first in number of Egyptians Obtained Approval for Emigration & Egyptians Acquired Emigration Status by 40% in 2021

- USA rated the first in regards to the number of Egyptians Obtained Approval for Emigration & Egyptians Acquired Emigration Status in 2021, with 155 emigrants by 40%, followed by Italy with 125 emigrant by 32.2%, Then Canada with 89 migrants, 23% of the total number of emigrants.
- The age group (40 44 years) came first in terms of the number of Egyptians Obtained Approval for Emigration & Egyptians Acquired Emigration Status reached 83 migrant by 21.4% of the total number of emigrants.
- Married couples category occupied the largest share of number of Egyptians Obtained Approval for Emigration & Egyptians Acquired Emigration Status, with 261 emigrants by 83.9% of total emigrants at marriage age (18 years and over for males and females).
- Private Sector occupied the largest share of number of Egyptians Obtained Approval for Emigration & Egyptians Acquired Emigration Status with 261 Emigrant by 70.2%, followed by Emigrants who did not work such as housewives, Fresh graduates and full-time students (other's) with 102 emigrant by 27.4% of total emigrants at work age (6 years and more)
- The category of Professionals has the largest share of number of Egyptians Obtained Approval for Emigration & Egyptians Acquired Emigration Status reached 120 emigrants by 35.8%, followed by the category of Elementary occupations reaching 81 migrants with 24.2% of the total number of emigrant (15 years and above).
- Emigrants with university degree ranked the first in terms of number of Egyptians Obtained Approval for Emigration & Egyptians Acquired Emigration Status reached 137 emigrant by 38.2% of total emigrants at education age (10 years and over).

20.3% an increase of Egyptians who acquired foreign nationalities in 2021.



Number of Egyptians who acquired foreign nationalities reached 3142 Egyptians in 2021, compared to 2611 Egyptians in 2020 with an increase of 20.3% of (1779 Egyptians obtained naturalization permission while retaining the Egyptian citizenship by 56.6% and 1363 Egyptians who obtained naturalization permission while not retaining the Egyptian nationality by 43.4%).

P.O. Box 2086 Salah Salem, Nasr City, Cairo, Egypt
Telephone: Public Relations: (02) 24020231. IBSC: (02) 24002706
Fax of CAPMAS chairmanship: 24024099 E-mail: pres_capmas@capmas.gov.eg Website: www.capmas.gov.eg