

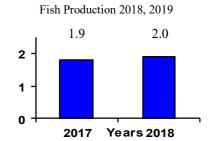
Press Release Central Agency for Public Mobilization And Statistics

5.4 % increase in fish production in 2019

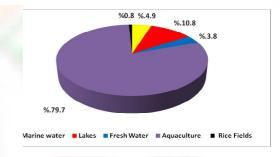
Central Agency for Public Mobilization and Statistics (CAPMAS), issued today / / 2021 Annual Bulletin of fish production Statistics for 2019

The most important indicators are as follows:

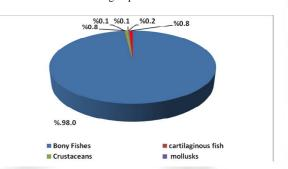
- -Total Fish production reached 2.0 million ton in 2019, compared to 1.9 million tons in 2018, an increase of 5.4 % Aquaculture production came at first rank As it reached 79.7%, followed by lack fish production by 10.8%, then marine water production by 4.9%, Fresh water by 3.8% and finally rice fields by 0.8% of total fish production.
- Fish production in fish farms reached 1.62 million ton in 2019, compared to 1.54 million ton in 2018, an increase by 4.9%, compared to previous year, due to increase in number of fish farms.
- Bony fish group rankes first in Fish production (Tilapia, Buri, Denis, Seabass, Musa, coral ...) with a percentage of 98.0%, followed by other varieties and crustaceans (shrimps, crabs, ...) by 0.8% each, followed by Lungs (snails and shellfish) by 0.2%, then cartilaginous fish and Molluscs (squid) by 0.1% for each of total fish production.



Rational distribution of fish production According to fishing region 2019



Rational distribution of fish production according to fish groups 2019



- -The fish production in the new national projects (for fish extraction) Baraka Ghalioun in Kafr El Sheikh governorate of marine fish reached 250 ton of freshwater fish 1800 ton and the shrimp production reached 844 ton.
- -The production of seed in the fish farms with a gallon pond of seabream reached 0.2 million fry, of bean 1 Million fry, and of shrimp 250 Million fry.
- -The production of shrimp in fish farms at El-Dibeh Farm West Port Said reached 102 ton.