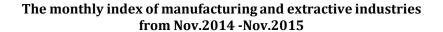


8.8% Increase in the production index of manufacturing and extractive industries during November 2015 compared to October 2015

Central Agency for public mobilization and statistics (CAPMAS) issued on / / 2015 metadata of the production index of manufacturing and extractive industries for November 2015 according to the base year 2006/2007.

Most important indicators are as follows:





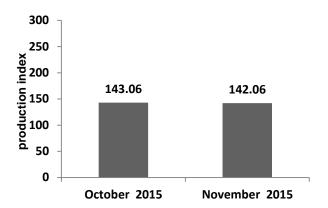
The production index of manufacturing and extractive industries (without crude oil and petroleum products) reached **129.57** in *November* **2015** (primary), an increase of 8.8% compared to *October* **2015**, as it reached **119.10** (final).

A decrease at the level of the following economic activities:

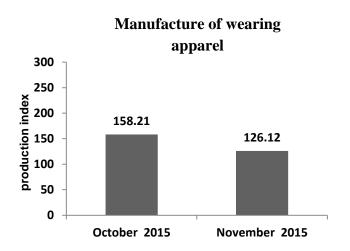


• Total index for manufacture of food products reached 142.06 during November 2015, compared to 143.06 in october2015, a decrease of 0.7% due to lack of raw materials for some industries (such as barley rice - crude oils), and other industries had store such as (starch industry), and the problems of rain in Alexandria.

Manufacture of food products



 Total index for manufacture of wearing apparel reached 126.12 during November 2015 compared to 158.21 in October 2015, a decrease of 20.3% due to end of the season (for export), low supply contracts.

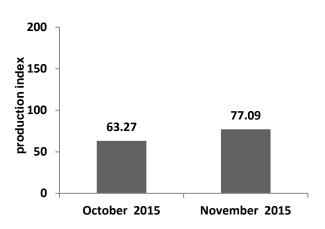


ص.ب. ٢٠٨٦ صلاح سالم – مدينة نصر / القاهرة P.O. Box 2086 Salah Salem, Nasr City, Cairo, Egypt ص.ب. ٢٠٨٦ صالح سالم – مدينة نصر / القاهرة ١٩٠٥ - المركز القومي : ٢٠١٥ ٤٠٢٥ ٥٠٠) ـ فاكس رئاسة الجهاز: ٢٠١٥ ٤٠٢٥ ٥٠٠) للركز القومي : ٢٠١٤ ٢٤٠٩٥ عند الجهاز: www.capmas.gov.eg موقع الجهاز: Email:pres_capmas@capmas.gov.eg البريد الألكتروني :

An increase at the level of the following economic activities:

Total index for manufacture of basic metals products(Iron and steel) reached 77.09 during November 2015, compared to 63.27 in October 2015, an increase of 21.8% due to stability of extensions energy to all the factories and annual repairs to each end.

Manufacture of basic metals products



• Total index for manufacture of other transport equipment (private rail industry activity) reached 2112.28 during November 2015, compared to 1145.73 in October 2015, an increase of 84.4% due to increased manufacturing rain carriages and rail cars.

Manufacture of other transport equipment

