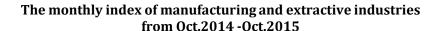


3.3% Decrease in the production index of manufacturing and extractive industries during October 2015 compared to September 2015

Central Agency for public mobilization and statistics (CAPMAS) issued on / / 2015 metadata of the production index of manufacturing and extractive industries for October 2015 according to the base year 2006/2007.

Most important indicators are as follows:





The production index of manufacturing and extractive industries (without crude oil and petroleum products) reached **116.00** in *October* **2015** (**primary**), a decrease of 3.3% compared to *september* **2015**, as it reached **120.01** (**final**).

A decrease at the level of the following economic activities:



• Total index for manufacture of beverages reached 155.04 during October 2015, compared to 187.11 in september 2015, a decrease of 17.1% due to availability of inventory from the previous month and the beginning

300 250 250 187.11 155.04 155.04 155.04 September 2015 October 2015

Manufacture of beverages

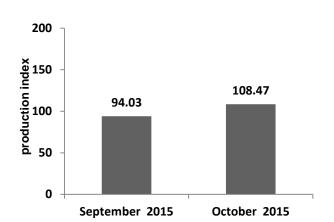
Total for manufacture index of machinery and equipment n.e.c. (engines- machines - and specialized machines, air-conditioners)reached 210.25 during October 2015 compared to 225.23 in September 2015, a decrease of 6.7% due to decrease in the production of air conditioners (early winter), equipment and other machines (non-availability of financial liquidity).

Manufacture of machinery and equipment n.e.c 300 250 225.23 210.25 150 100 September 2015 October 2015

An increase at the level of the following economic activities:

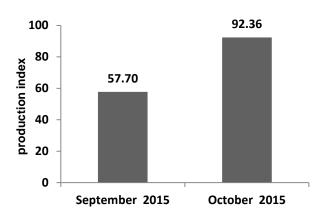
Manufacture of other non-metallic mineral products

 Total index for manufacture of other non-metallic mineral products reached 108.47 during October 2015, compared to 94.03 in September 2015, an increase of 15.4% due to increase the supply of energy for cement factories rate and increased demand for ceramic and earthenware products.



Manufacture of computer, electronic and optical products

Total index for manufacture computer, electronic and optical products reached 92.36 during October 2015, compared to 57.70 in September 2015, an increase of 60.1% due to implementation of supply contracts and the availability of raw materials.



ص.ب. ــ ٢٠٨٦ صلاح سالم – مدينة نصر / القاهرة P.O. Box 2086 Salah Salem, Nasr City, Cairo, Egypt ص.ب. ٢٠٨٦ ص.ب العلاقات العامة ٢٠٤٠٢٠١٦ (٢٠) - المركز القومي : ٢٠١٤٠٠٥٧٤ (٢٠) ـ فاكس رئاسة الجهاز: ٢٤٠٢٠٩٩ (٢٠) www.capmas.gov.eg . موقع الجهاز: Email:pres_capmas@capmas.gov.eg البريد الألكتوني :