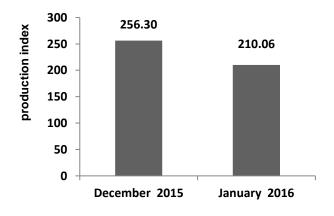


A decrease at the level of the following economic activities:

 Total index for manufacture of textiles reached 90.20 during January 2016, compared to 94.77 in December 2015, a decrease of 4.8% due nonavailability of raw material and labor strikes.

- Total index for manufacture of motor vehicles, trailers and semi-trailers reached 210.06 during January 2016 compared to 256.30 in December 2015, a decrease of 18.0% due to pause for 2 factory and a decline in factory production as a result of the unavailability of the dollar.
- Manufacture of motor vehicles, trailers and semi-trailers



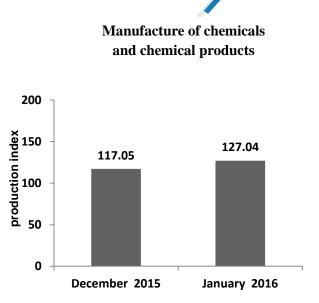
December 2015

Manufacture of textiles


January 2016

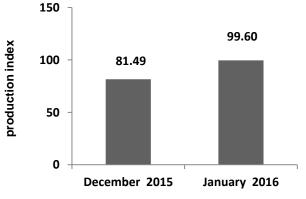
An increase at the level of the following economic activities:

 Total index for manufacture of chemicals and chemical products reached 127.04 during January 2016, compared to 117.05 in December 2015, an increase of 8.5% due to the increase in the production industry of fertilizer for the summer season of agricultural.



 Total index of Other manufacture of computer, electronic and optical products reached 99.60 during January 2016, compared to 81.49 in December 2015, an increase of 22.2% according to contracts with the government, some factories for the production of high-tech devices.





P.O. Box 2086 Salah Salem, Nasr City, Cairo, Egypt صلاح سالم – مدينة نصر / القاهرة ۲۰۸۲ صلاح سالم – مدينة نصر / القاهرة (۲۰) المركز القومي : ۲۰۲۲ (۲۰) - فاكس رئاسة الجهاز: (۲۰) ۲٤۰۲۵۰۹۹ (۲۰) (۲۵) والكترونى : <u>www.capmas.gov.eg</u> موقع الجهاز : <u>Email:pres_capmas@capmas.gov.eg</u> البريد الألكترونى :